

User Registration Phone number and E-mail

Unlimited Production Limited Liability Company

127030 Moscow, 24 Novoslobodskaya Str., bld. 1

+7 903 968 83 34

www.unlimitedtech.ru

sales@unlimitedtech.ru

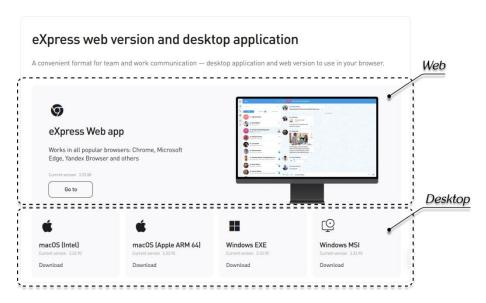
Step 1. Install the app:

• To install the **Mobile app**, scan the corresponding QR code:

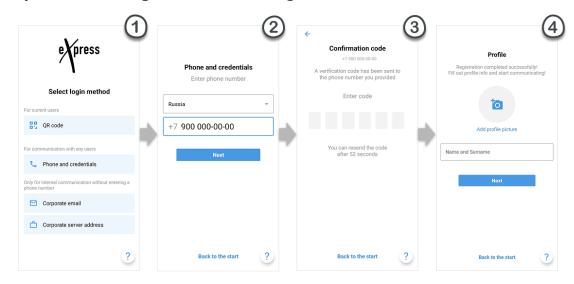




 to install the **Desktop app** or go to the **Web app**, go to https://express.ms/download/ and follow the recommendations on the website:

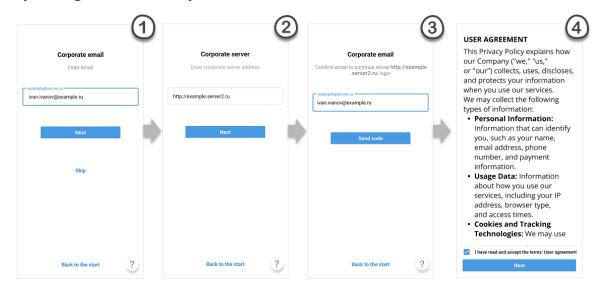


Step 2. Perform registration on the regional server:



- 1. Click "Phone and credentials".
- 2. Select your country, enter your phone number and click "Next".
- 3. Enter the code received in the SMS message.
- 4. Select your profile avatar and enter a name that will be shown to other users. Click "Next".

Step 3. Sign in to the corporate server:



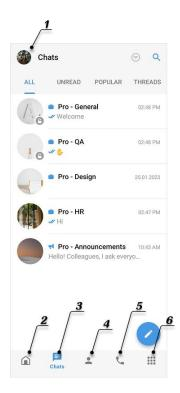
- 1. Enter your corporate email address. Click "Next".
- 2. Enter the corporate server address in the following field ______.

Click "Next".

- 3. Enter your corporate email address and click "Get Code". Enter the code received in the email.
- 4. If the user agreement (optional) is displayed, read and accept its terms and conditions. Click "Next".

You will be registered in the app as a corporate ("blue") user.

APP MAIN MENU INTERFACE



- 1. "Settings" section. Managing app settings.
- 2. **Main page.** Contains a list of the company's corporate services, a news feed and announcements of upcoming events.
- "Chats" section. This section contains a list of available chats, channels, discussions and chatbots:
 - the "All" tab displays all chats and channels to which the user is a member;
 - The "Discussions" tab displays discussions to which the user is subscribed;
 - The "Catalog" tab displays all open corporate chats, channels and chat bots.
- "Contacts" section. This section allows to search for contacts, view contact cards, and manage contact tags.
- 5. "Calls" section. Conferences, conference list and call log.
- 6. **"Services" section.** This section contains available SmartApps.